

Maryland

2023-2024 Student Survey Fall 2023





Summary

Topic Description	Results	Compa	Comparison	
Academic preparation	86%	91%	Washington Elementary School District	
School Climate Perceptions of the overall social and learning climate of the school.	68%	77%	Washington Elementary School District	
School Safety Perceptions of student physical and psychological safety at school.	57 %	70%	Washington Elementary School District	
School operations	60%	75%	Washington Elementary School District	
Self-Management How well students manage their emotions, thoughts, and behaviors in different situations.	68%	70%	Washington Elementary School District	
Social Awareness How well students consider the perspectives of others and empathize with them.	74%	79%	Washington Elementary School District	
Student Engagement	59%	59%	Washington Elementary School District	
Supportive Relationships How supported students feel through their relationships with friends, family, and adults at school.	79%	85%	Washington Elementary School District	

362 responses



Academic preparation

Your average 86%

362 responses

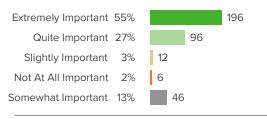
District average: 91%

Washington Elementary School

District

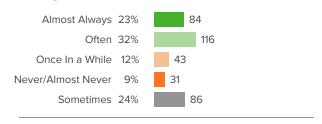
How did people respond?

Q.1: How important is it to you to do well in your classes?



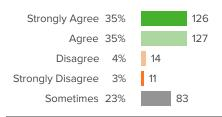
Favorable: **94%**

Q.2: My teachers tell me that I can do well in school.



Favorable: 73%

Q.3: My classes are preparing me to do well in the next grade.



Favorable: 91%



School Climate

Your average 68%

District average:

77%

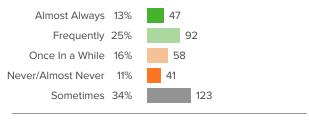
Washington Elementary School

District

362 responses

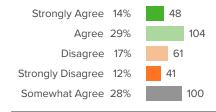
How did people respond?

Q.1: How often do people treat each other with respect at your school?



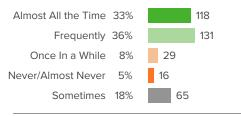
Favorable: 58%

Q.2: The behavior of other students does not affect my learning at my school.



Favorable: 60%

Q.3: At your school, adults treat students with respect.



Favorable: 85%



School Safety

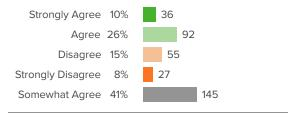
Your average 57%

362 responses

District average: **70%** Washington Elementary School District

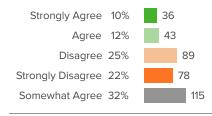
How did people respond?

Q.1: Students in my school can disagree with each other without using physical contact.



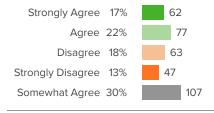
Favorable: 61%

Q.2: Students in my school do not bully other students.



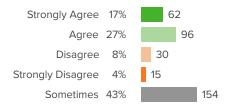
Favorable: 32%

Q.3: I do not worry about my physical safety while at school.



Favorable: **56%**

Q.4: If a student is bullied in school, they know how to get help.



Favorable: 78%



School operations

Your average

60%

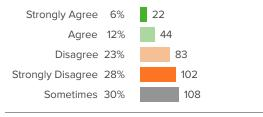
362 responses

District average: **75%** Washington Elementary School

District

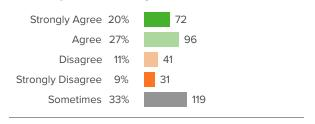
How did people respond?

$\ensuremath{\mathbb{Q}}.1\!:$ The restrooms in my school are clean and safe for me to use.



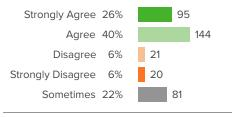
Favorable: 26%

Q.2: I am proud of how my school looks.



Favorable: 70%

Q.3: My school cafeteria is a clean and safe place for me to eat.



Favorable: 85%



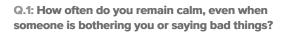
Self-Management

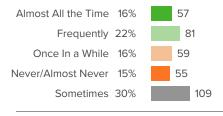
Your average 68%

District average: **70%** Washington Elementary School District

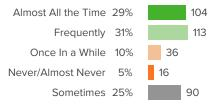
362 responses

How did people respond?





Q.2: How often do you allow others to speak without interruption?



Favorable: 55%

Favorable: 81%



Social Awareness

Your average

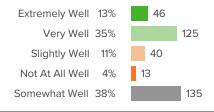
74%

362 responses

District average: **79%** Washington Elementary School District

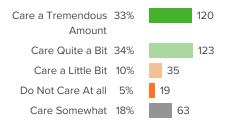
How did people respond?

Q.1: How well do you understand other people's thoughts and ideas?



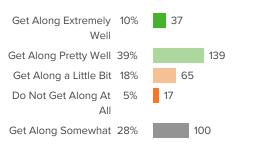
Favorable: 76%

Q.2: How much do you care about other people's feelings?



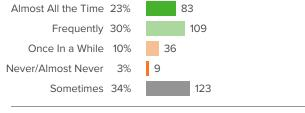
Favorable: 82%

Q.3: How well do you get along with students you don't know?



Favorable: **68%**

Q.4: How often do you support other students?

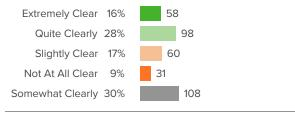


Favorable: 81%



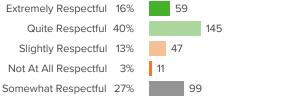
Favorable: 78%

Q.5: How clearly are you able to name and understand your feelings?

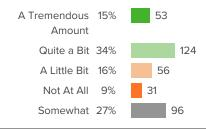


Favorable: **63%**

Q.6: When others disagree with you, how respectful are you of their views?



Q.7: To what extent are you able to stand up for yourself without judging others?



Favorable: 67%



Student Engagement

Your average

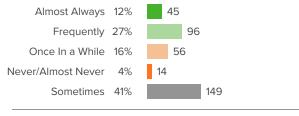
59%

District average: 59% Washington Elementary School District

District

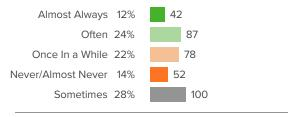
How did people respond?

Q.1: How often do you get so focused on activities in your classes that you lose track of time?



Favorable: 67%

Q.2: When you are not in school, how often do you talk about ideas from your classes?



Favorable: 50%



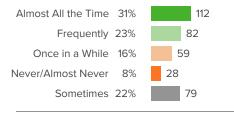
Supportive Relationships



District average: **85%** Washington Elementary School District

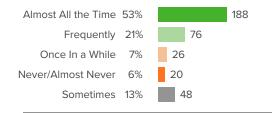
How did people respond?

Q.1: I believe I have a teacher or other adult from school who supports me.



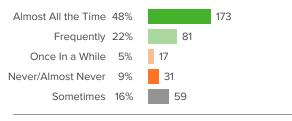
Favorable: 69%

Q.2: I believe I have a family member or other adult outside of school who supports me.



Favorable: 85%

$\ensuremath{\mathbb{Q}}.3\textsc{3}$ I believe I have a friend from school who supports me.



Favorable: 84%